

Dirty water



Domestic use



Civil use



PERFORMANCE RANGE

- Flow rate up to 400 l/min (24 m³/h)
- Head up to 13 m

INSTALLATION AND USE

ZXm 2-GM pumps are recommended for drainage of sewage in the domestic and civil sectors, for the evacuation of dirty water even in very small spaces (sumps of only 220 mm side).

* The **VORTEX** impeller allows the pumping of solids with a diameter of up to 40 mm and, thanks to its special geometry, guarantees safe operation against clogging.

INCLUDES

- X Adjustable vertical magnetic float switch
- ※ Hose connector Ø 50 mm
- **% 5 m** power cable

APPLICATION LIMITS

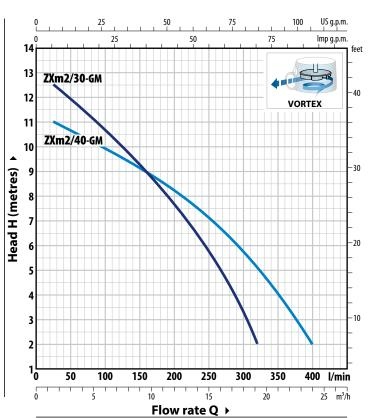
- Depth below water level up to 5 m(with an appropriately sized power cable)
- Liquid temperature up to +40 °C
- Suspended solids transfer:
 - up to Ø 30 mm for ZXm 2/30-GM
 - up to Ø 40 mm for ZXm 2/40-GM
- Minimum immersion for continuous service:
 - 265 mm for ZXm 2/30-GM
 - 275 mm for ZXm 2/40-GM

AVAILABLE UPON REQUEST

- X Pumps with 10 m power cable
- Different voltage requirements 60 Hz frequency

CURVES AND PERFORMANCE DATA

50 Hz



ABSORPTION

TYPE	VOLTAGE
Single-phase	230 V
ZXm 2/30-GM	4.0 A
ZXm 2/40-GM	4.0 A

TYPE	POWE	R (P2)	m³/h	0	1.5	3	6	9	12	15	18	19.2	21	24
Single-phase	kW	HP	l/min	0	25	50	100	150	200	250	300	320	350	400
ZXm 2/30-GM	0.55	0.75	H metres	13	12.5	11.8	10.6	9.3	7.6	5.8	3.3	2		
ZXm 2/40-GM	0.55	0.75		11.5	11	10.6	9.8	9.2	8.2	7.2	5.7	5.2	4	2



MATERIALS AND COMPONENTS

1	Pump body	Fibreglass-filled technopolymer with ISO 228/1 threaded delivery port (5-year warranty)
2	Base	Glass-fibre reinforced technopolymer
3	Impeller	VORTEX type made of glass-fibre reinforced technop- olymer
4	Motor sleeve	Stainless steel AISI 304
5	Motor cover	Stainless steel AISI 304
6	Motor shaft	Stainless steel AISI 431
	Daubla machanics	al coal with internaced oil chamber

Double mechanical seal with interposed oil chamber

Seal	Shaft	Location	Materials
MG1-14D SIC	Ø 14 mm	Motor side	SiC / Graphite / NBR
		Pump side	SiC / SiC / NBR

Capacitor

Electric motor

Single-phase 230 V - 50 Hz with winding integrated thermal motor protection - Insulation: class F - Protection rating: IP X8

10 Power cord

Type 'H07 RN-F' with Schuko plug

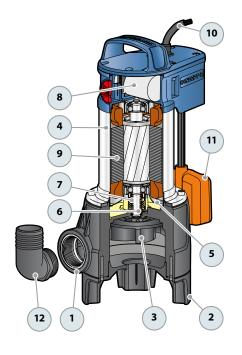
※ Standard length 5 metres

11 Float level switch

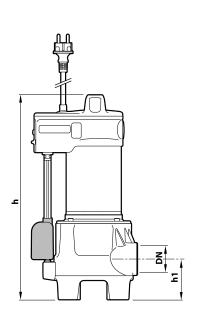
Float magnetic vertical solids adjustable

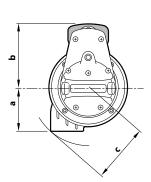
12 Hose connector

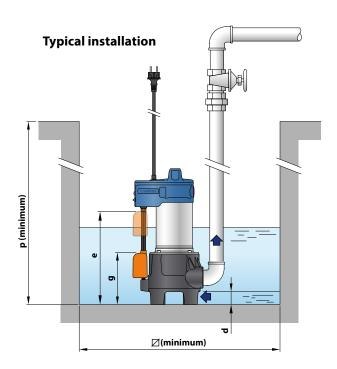
Ø 50 mm (included in delivery)



DIMENSIONS AND WEIGHT







TYPE	PORT	Passage of	DIMENSIONS mm										kg
Single-phase	DN	solid bodies	a	b	с	h	h1	d	g (adjustable)	e	р	Ø	1~
ZXm 2/30-GM	1½"	Ø 30 mm	00	127	110	394	73	50	130	260	450	300	10.6
ZXm 2/40-GM		Ø 40 mm	90	127	118	404	83		140	270			10.6

PALLET CAPACITY
54
54